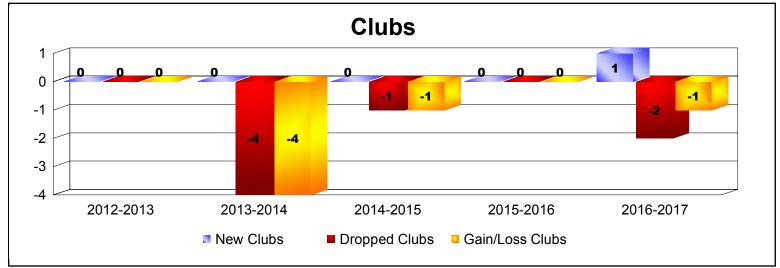
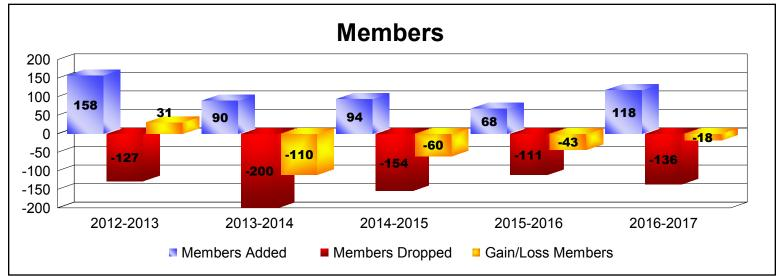
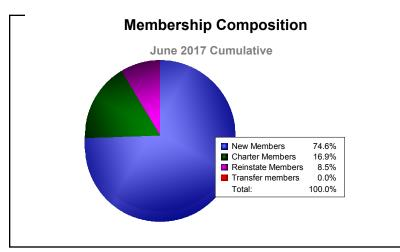
District 14 M

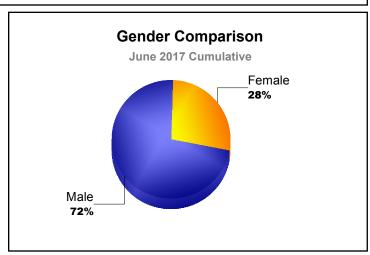
As of June 2017 Cumulative

Year	New Clubs	Dropped Clubs	Gain/ Loss Clubs	New Members	Charter Members	Reinstate Members	Transfer Members	Total Member Added	Total Members Dropped	Gain/ Loss Members
2012-2013	0	0	0	152	0	2	4	158	-127	31
2013-2014	0	-4	-4	82	1	3	4	90	-200	-110
2014-2015	0	-1	-1	89	1	3	1	94	-154	-60
2015-2016	0	0	0	59	1	7	1	68	-111	-43
2016-2017	1	-2	-1	88	20	10	0	118	-136	-18
Average	0	-1	-1	94	5	5	2	106	-146	-40









MBR0065 Page 1 of 1 7/21/2017 12:48:27PM